

Rosetta: a container-centric science platform for interactive, resource intensive data analysis

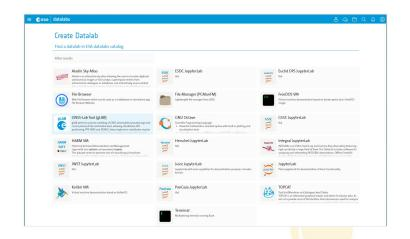
Stefano Alberto Russo - INAF OATS

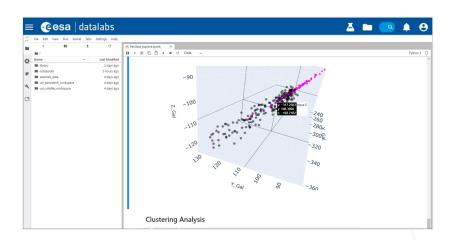




### What is a science platform?

"A science platform is an environment designed to offer users a smoother experience when interacting with computing and storage resources"











### What is a science platform?

"A science platform is an environment designed to offer users a smoother experience when interacting with computing and storage resources"

- We usually assume a web-based environment built on top of Jupyter notebooks or similar software
- Other approaches or definitions may be also feasible (e.g. full interactive desktop access).








### **Example definition**

"a web Portal, designed to provide essential data access and visualization services through a simple-to-use website, a Notebook environment, that will provide a Jupyter Notebook-like interface, based on JupyterLab, enabling next-to-the-data analysis"

Juric et al. 2017



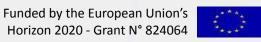
Large Synoptic Survey Telescope (LSST)
Data Management

**Science Platform Design** 

Gregory Dubois-Felsmann, Frossie Economou, Kian-Tat Lim, Fritz Mueller, Stephen R. Pietrowicz, and Xiuqin Wu

LDM-542

Latest Revision: 2019-01-29







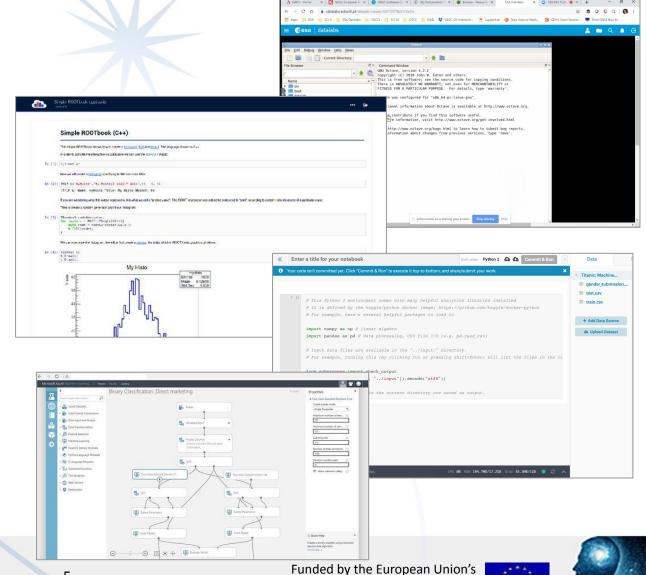
# Some examples

#### Public Research/ Academia:

- CERN SWAN
- ESA Datalabs
- LSST Science Platform

#### Private Research / Industry:

- Google Colabs
- Kaggle Kernels
- Azure Machine Learning Studio



Horizon 2020 - Grant N° 824064



#### Limitations

#### There are some strong limitations with the current science platforms:

- 1. A user cannot run in an environment not supported by the platform
  - → from a different Python version to a different Linux distribution.
  - → this is a reproducibility issue!!
- 2. A user is tight to a specific interface, with little options for other ones
  - → a web-based notebook (Jupyter or similar) interface makes it impossible to run native GUI applications (common in Astrophysics).
- 3. Poor HPC support, hard to integrate
  - → the focus is usually more on making the data accessible rather than to run resource-intensive analysis







### **Introducing Rosetta**

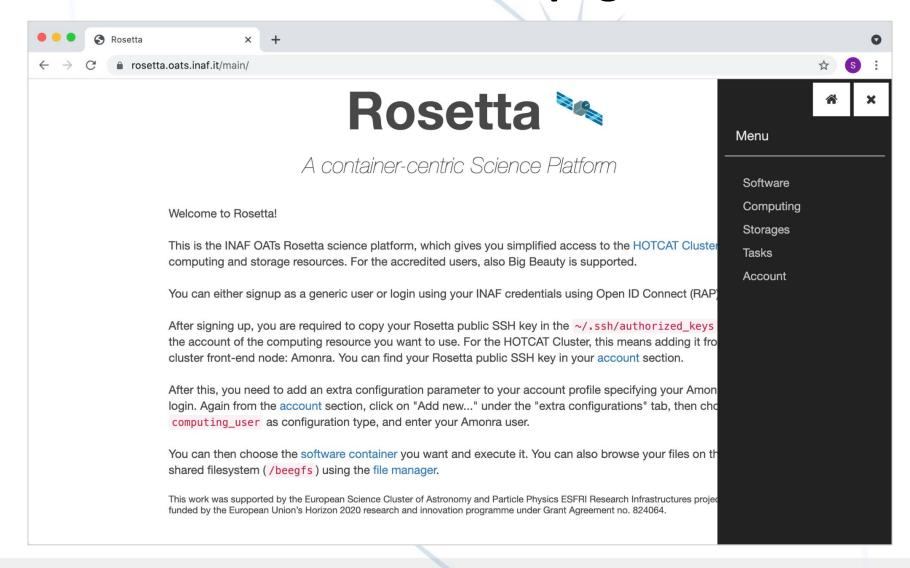
- A web-based science platform supporting both pre-defined and custom analysis environments
- Executes user tasks in software containers on:
  - local CPUs;
  - standalone computing resources
  - HPC clusters and Cloud systems
- Microservice-oriented approach: each task runs in its own container and expose its interface directly to the user:
  - → Users can choose from different software and interfaces
  - → Users can add their own containers







### Rosetta main page

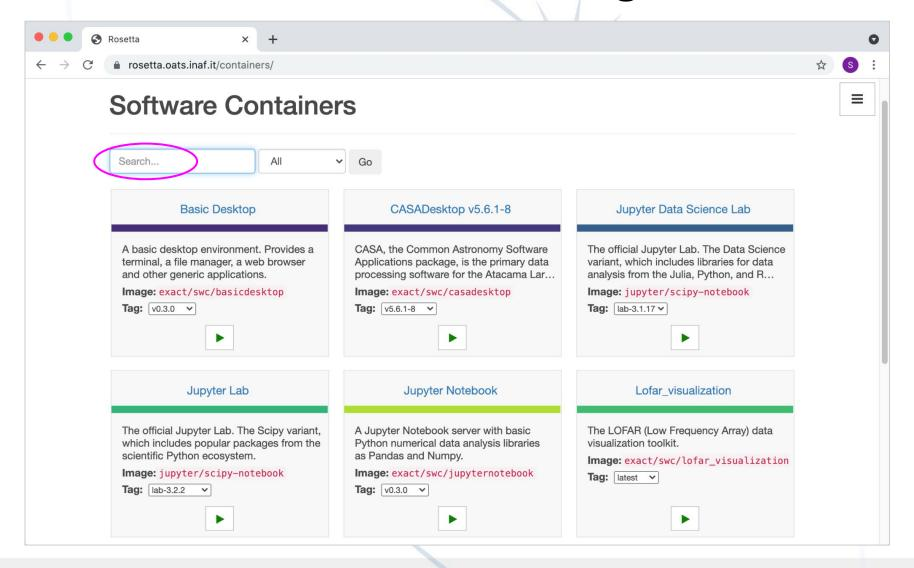








# The software "catalogue"

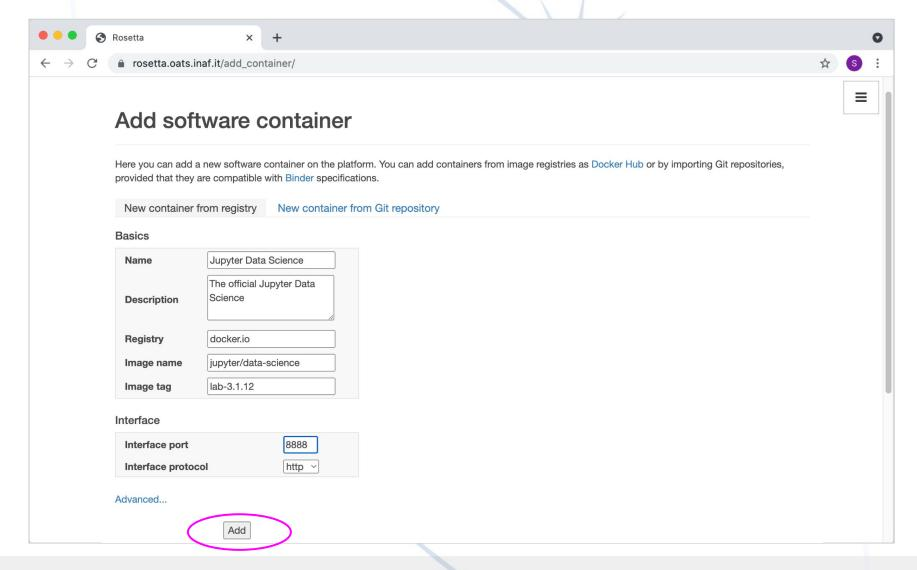








### Adding new software [from container registries]

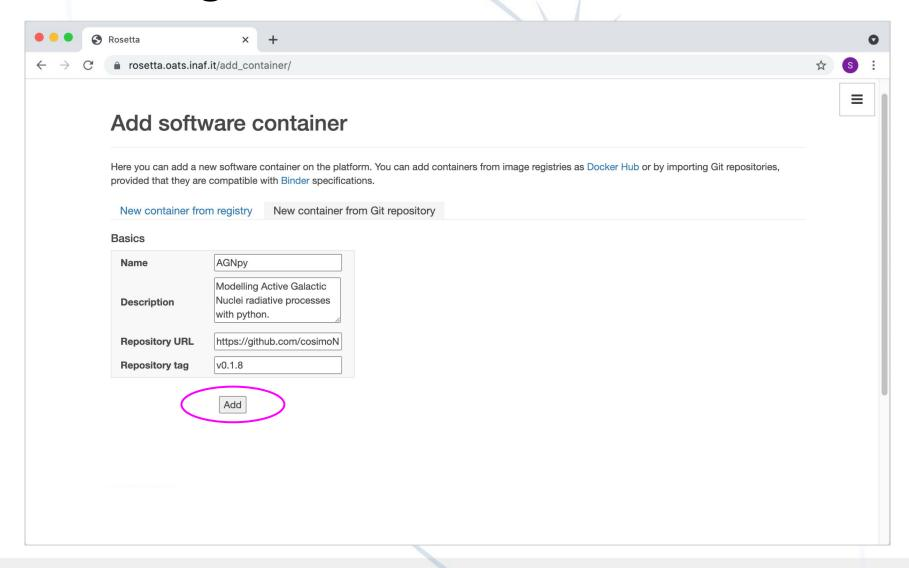








### Adding new software [Binder compatibility]

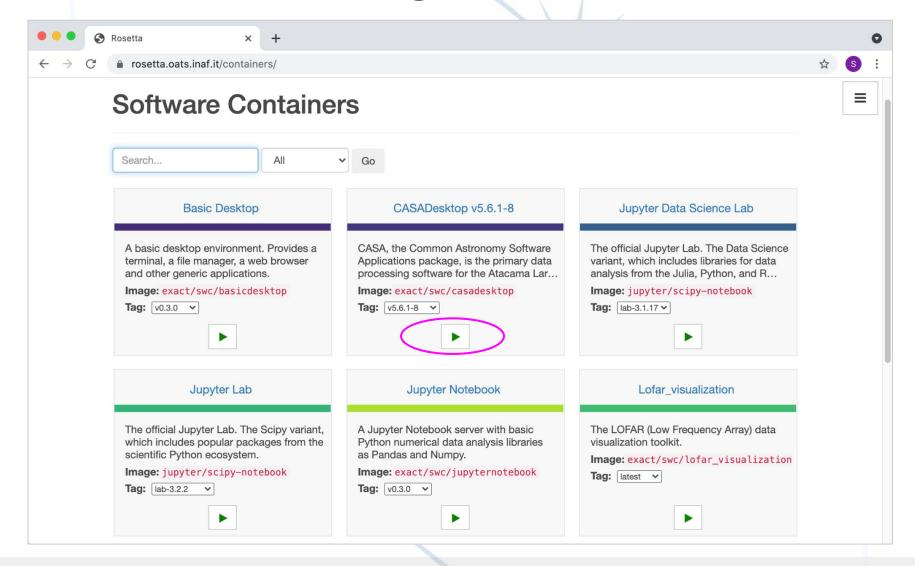








### Creating a new task

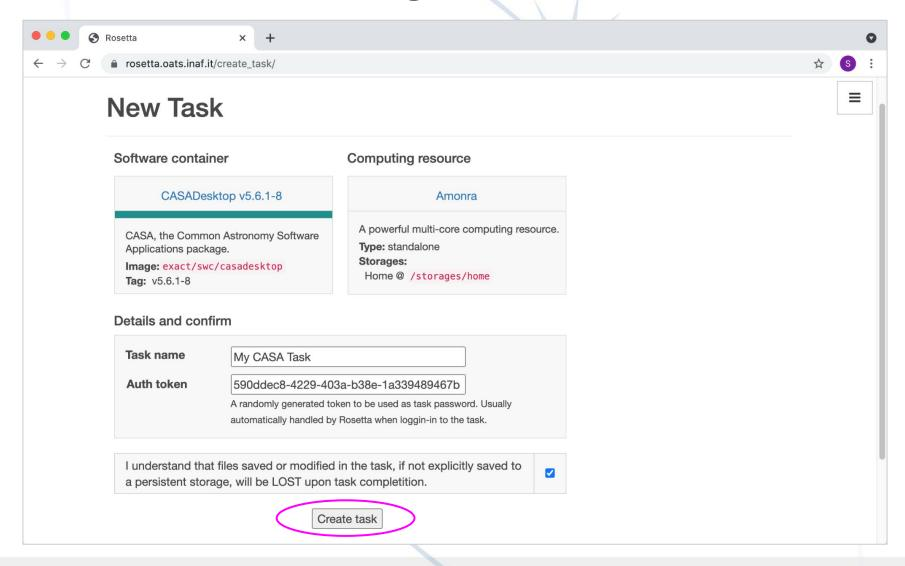








### Creating a new task

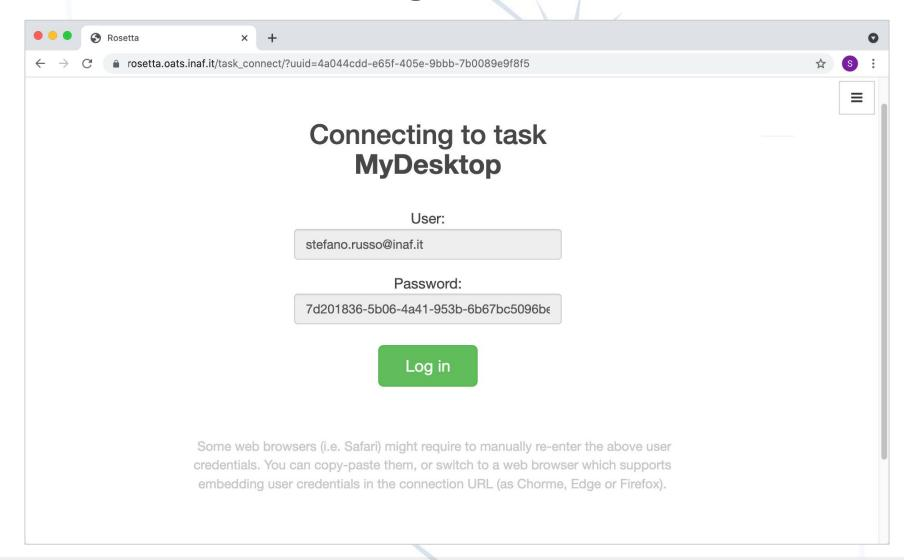








### Creating a new task

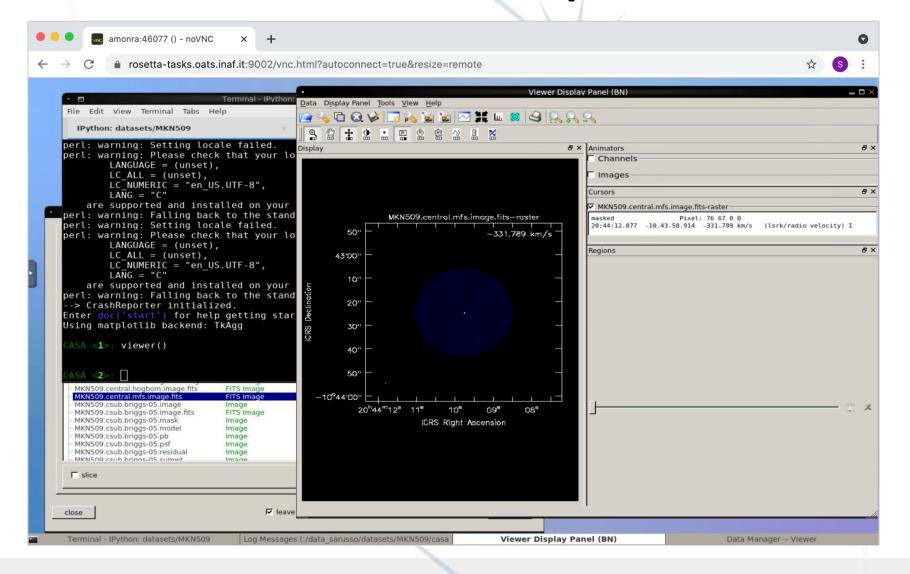








### A remote desktop task

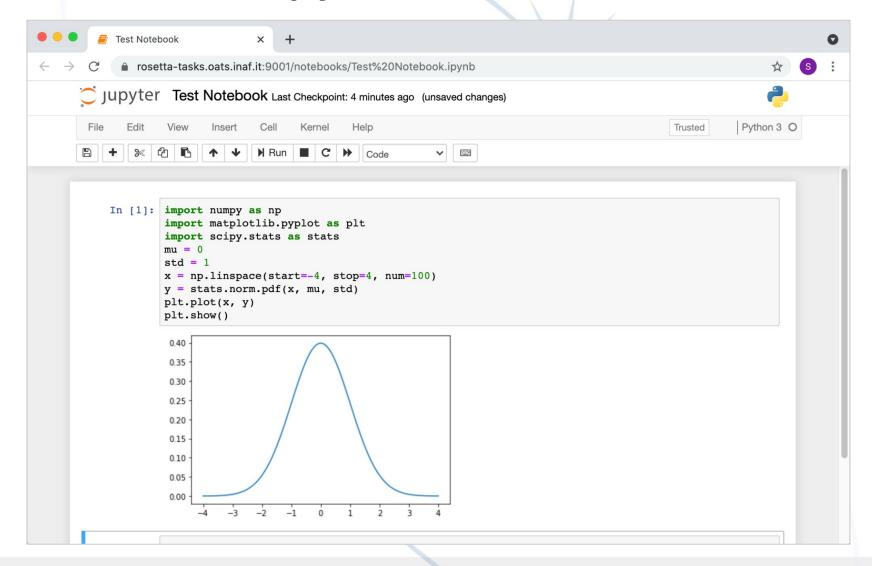








# A Jupyter Notebook task









#### A SSH server task

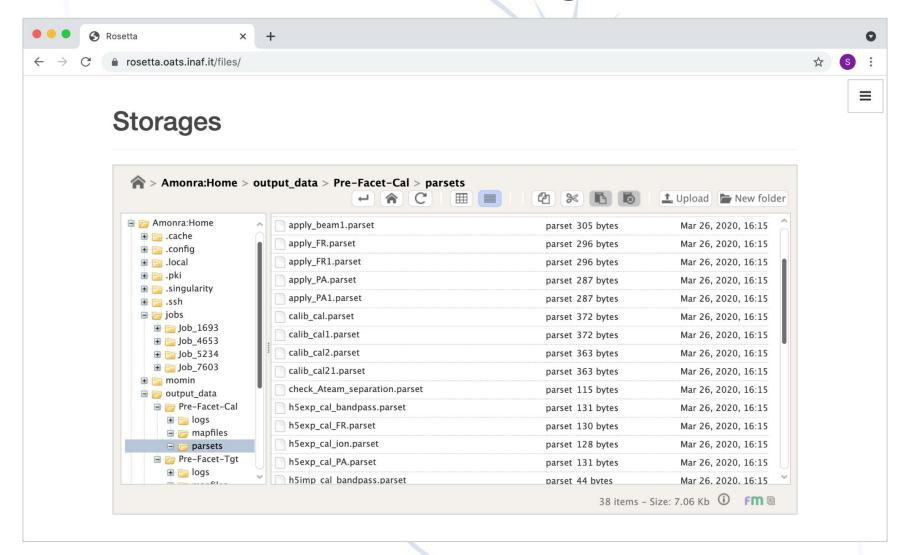
```
. . .
                                   n ste — ssh -X -p7000 metauser@rosetta-tasks.oats.inaf.it — 116×36
[ste@Stes-MacBookAir:~ $ ssh -X -p7000 metauser@rosetta-tasks.oats.inaf.it
metauser@rosetta-tasks.oats.inaf.it's password:
To run a command as administrator (user "root"), use "sudo <command>".
See "man sudo_root" for details.
[metauser@task-0d378dfd:~$ pwd
/home/metauser
metauser@task-0d378dfd:~$ ls -alh
total 44K
                                                                            O Calculator
drwxr-xr-x 6 metauser metauser 4.0K Nov 17 23:55 .
                               4.0K Nov 17 23:53
drwxrwxrwx 1 root
                      root
-rw---- 1 metauser metauser 50 Nov 17 23:55 Xauthority
                                                                                DEG
-rw----- 1 metauser metauser 123 Nov 17 23:55 .bash_history
-rw-r--r-- 1 metauser metauser 220 Apr 4 2018 .bash_logout
                                                                            1/x
                                                                                           CEZC 
-rw-r--r-- 1 metauser metauser 3.8K Nov 17 23:54 .bashrc
                                                                            INV
                                                                                  sin
                                                                                      cos
                                                                                           tan
                                                                                                DRG
drwx----- 2 metauser metauser 4.0K Nov 17 23:53 .cache
-rw-r--r 1 metauser metauser 0 Nov 17 23:53 .initialized
                                                                                  EE
                                                                                       log
                                                                                           ln
drwxrwxr-x 3 metauser metauser 4.0K Nov 17 23:54 .local
drwxr-xr-x 2 metauser metauser 4.0K Nov 4 19:58 .logs
                                                                                  \times!
-rw-r--r-- 1 metauser metauser 807 Apr 4 2018 .profile
drwxr-xr-x 2 metauser metauser 4.0K Nov 17 23:53 custom ssh
                                                                            STO
metauser@task-0d378dfd:~$ xcalc
                                                                            RCL
                                                                                            6
                                                                            SUM
                                                                                            3
                                                                            EXC
                                                                                           +/-
```

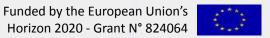






# The file manager





Horizon 2020 - Grant N° 824064





### Rosetta architecture

Rosetta architecture is based on two main ingredients:

- 1) Microservices
- 2) Software containers







#### Rosetta architecture: microservices

*Microservices* are independent and self-contained units that perform a given and well-defined task, using a well defined *interface*.

→ From just summing two numbers to running a neural network.

Microservices are completely decoupled from the underlying infrastructure and from each other. Encapsulation is maximum.

In Rosetta, each user task is framed as a microservice





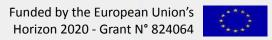
10/11/2020



### Rosetta architecture: microservices

### Examples of interfaces:

- **REST APIs**
- HTTP
- SSH
- RPC
- etc.







#### Rosetta architecture: containers

**Software containers** are lightweight, standalone, executable packages of software that includes everything needed to run an application:

→ code, runtime, system tools, system libraries and settings.

They are a solution to the problem of how to get software to run reliably when moved from one computing environment to another.

Rosetta uses them to wrap the user task microservices

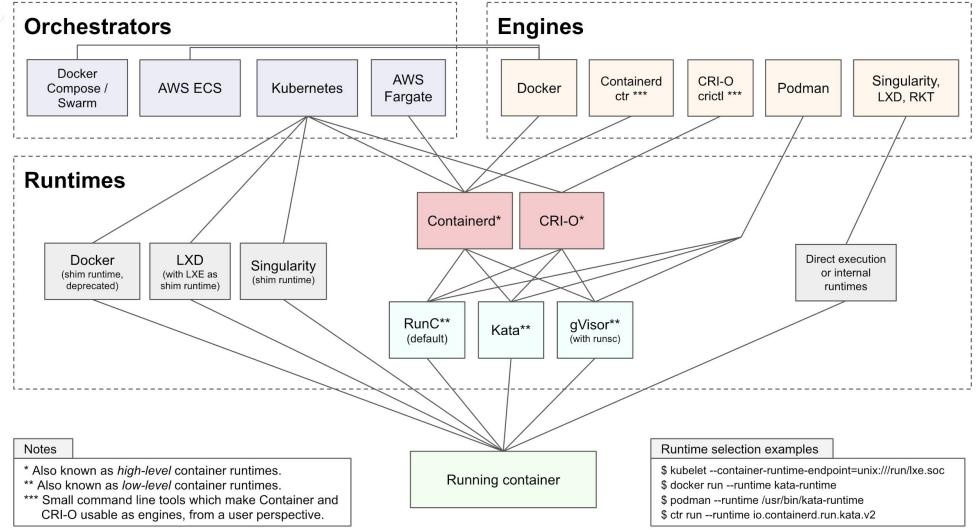


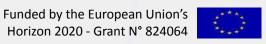


10/11/2020



#### Rosetta architecture: containers









#### Task orchestration include:

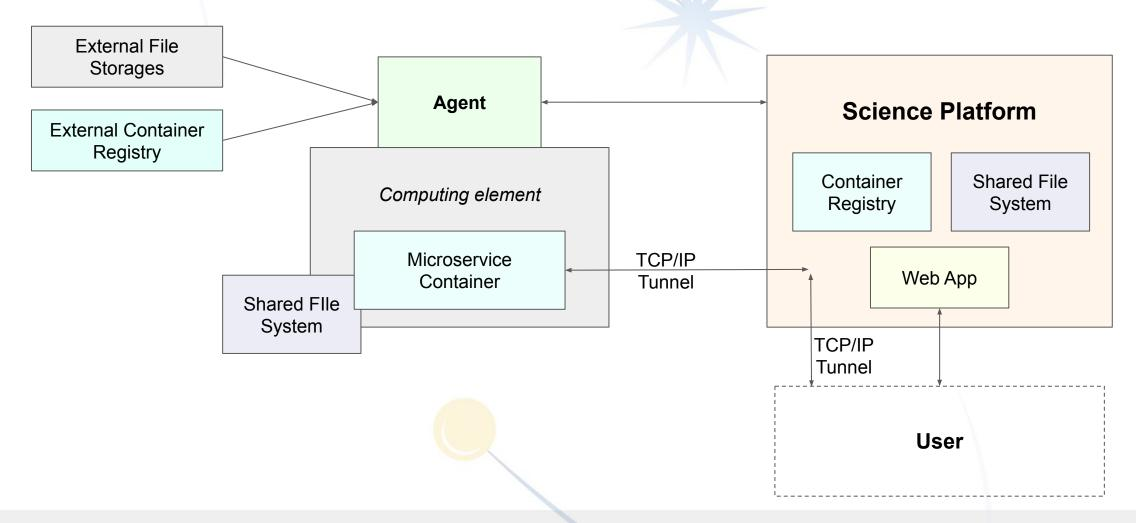
- sending the task for execution
- setting up the all the tunneling required to reach its interfaces.

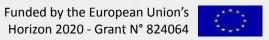
It can rely on the WMS or use an agent.

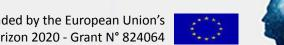




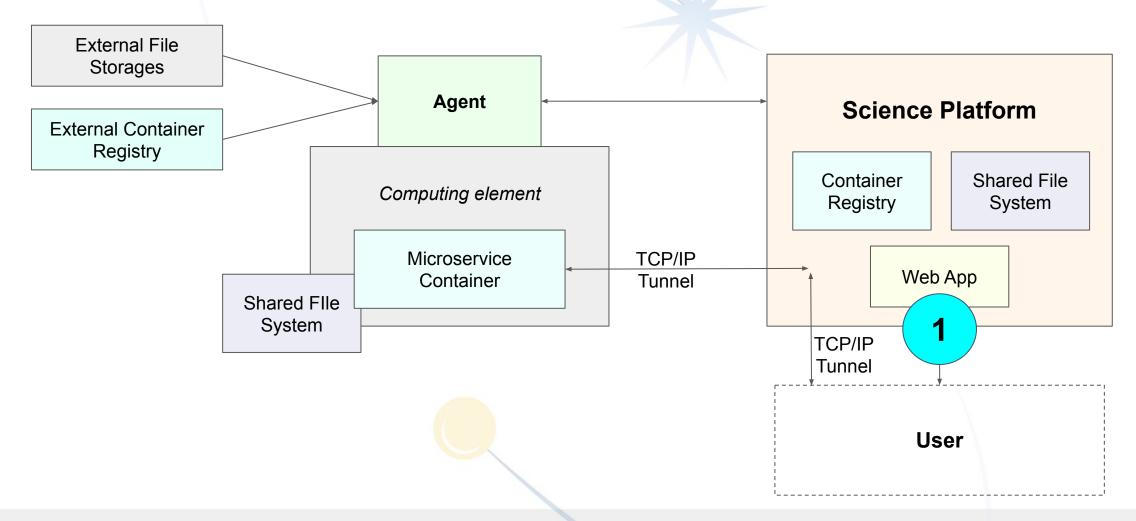









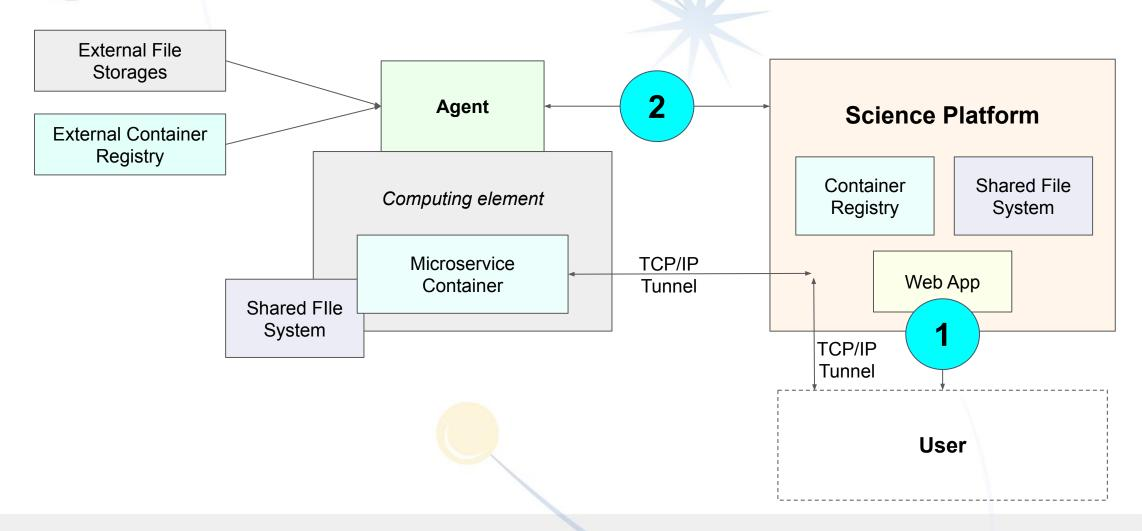


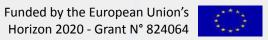






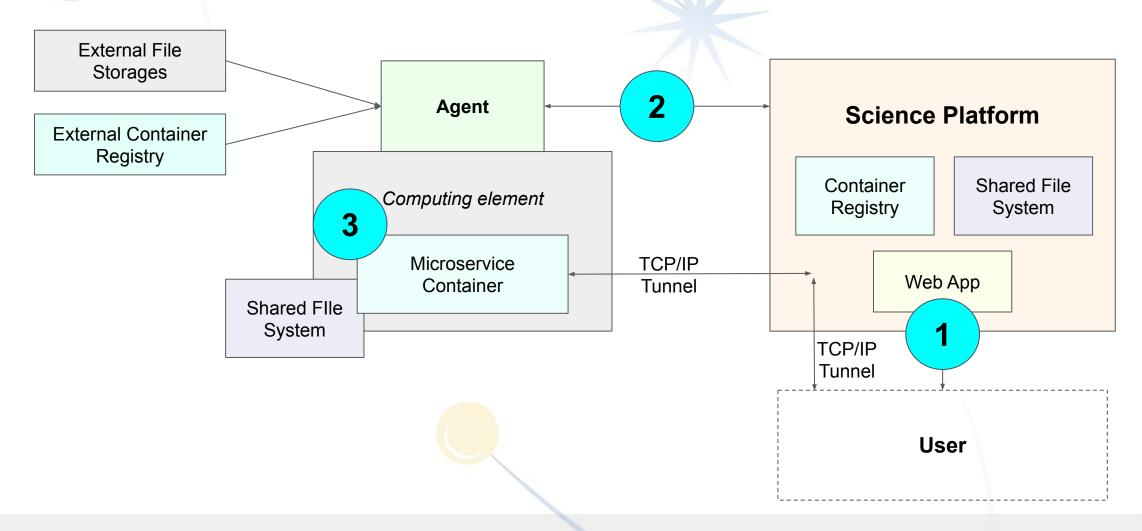









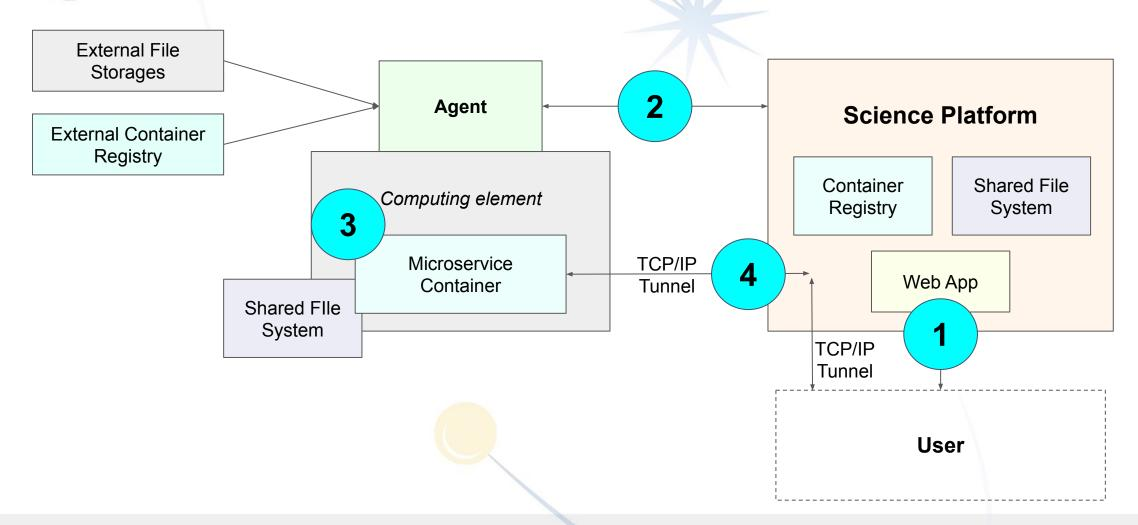


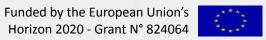


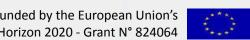






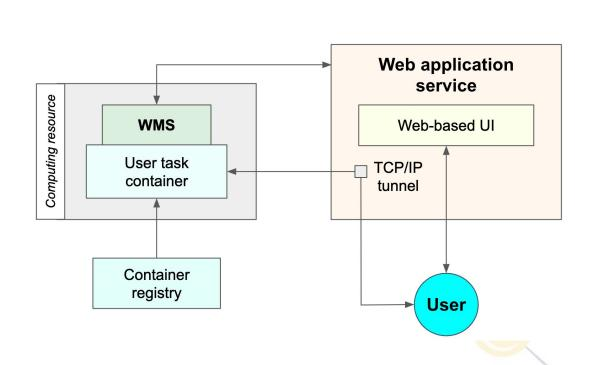


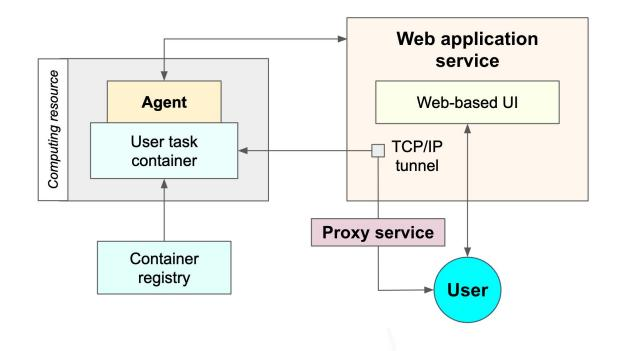






Using a WMS vs Agent and a direct tunnel vs a proxy service



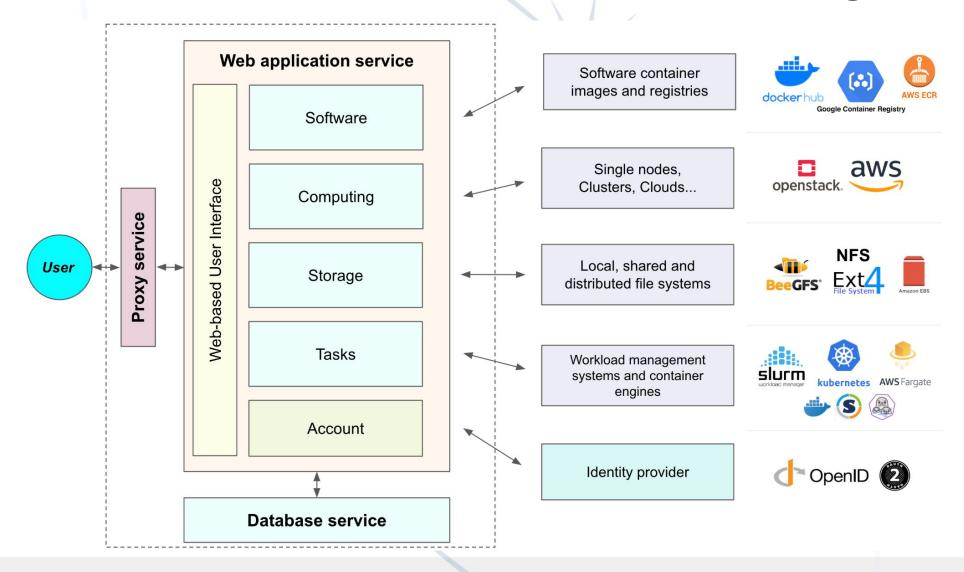




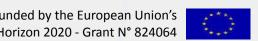




### Rosetta: an umbrella for several technologies









### Wrapping up

- Rosetta is a Science Platform which allows to run:
  - well established software (pre-loaded on the platform)
  - **custom software** and/or dependencies (added by the users)
    - → both as: Jupyter Notebooks, GUI applications, command line tools etc.
- Supports HPC, Cloud and data intensive systems
  - easy to integrate with existing WMS
- Containers together with microservice-level isolation make it safe to let users add their own software and provide a robust architecture
- Huge improvements in terms of time-to-setup and reproducibility

Funded by the European Union's Horizon 2020 - Grant N° 824064



10/11/2020



### Wrapping up

- https://doi.org/10.1016/j.ascom.2022.100648
- https://arxiv.org/abs/2209.02003



#### Astronomy and Computing

Volume 41, October 2022, 100648



Full length article

Rosetta: A container-centric science platform for resource-intensive, interactive data analysis

S.A. Russo a, c & M, S. Bertocco a, C. Gheller b, G. Taffoni a

Show more V

+ Add to Mendeley & Share 55 Cite

https://doi.org/10.1016/j.ascom.2022.100648

Get rights and content

#### Abstract

Rosetta is a science platform for resource-intensive, interactive data analysis which runs user tasks as software containers. It is built on top of a novel architecture based on framing user tasks as microservices – independent and self-contained units – which allows to fully support custom and user-defined software packages, libraries and environments. These include complete remote desktop and GUI applications, besides common analysis environments as the Jupyter Notebooks. Rosetta relies on Open Container Initiative containers, which allow for safe, effective and reproducible code execution; can use a number of container engines and runtimes; and seamlessly supports several workload management systems, thus enabling containerized workloads on a wide range of computing resources. Although developed in the astronomy and astrophysics space, Rosetta can virtually support any science and technology domain where resource-intensive, interactive data analysis is required.





10/11/2020



