



Teacher workshop on data from cosmological simulations

IVOA InterOp, Cape Town, 12th May 2016 Kristin Riebe, AIP, GAVO

Event

- "100 Jahre Allgemeine Relativitätstheorie" by Wilhelm und Else Heraeus Lehrerfortbildung
- 100 years of General Relativity, seminar for (high) school teachers, March 2015
- organized by AIP, https://meetings.aip.de/art100/
- ~ 80 teachers from all over Germany
- 4 days of talks
- 3 workshops, including:
 - Hands-on session: How to access cosmological data

Goals of hands-on session

- show that data from state-of-the-art simulations is publicly available
- interaction of VO tools (Topcat, SAMP)
- data can be used freely for any purpose, also for high school projects

Organization

- computer pool with 26 computers (23 working) with Windows XP
- whiteboard with urls to Topcat, tutorial-pdf, webpage

- planned: 2 groups with 20 people, each 30 min
- what happened: 1 group with ~ 40 people, 60 min
- => needed extra chairs, very crowded

Program

- Talk: Introduction to cosmology and simulations (15 min)
 - very general, done by my colleague Arman Khalatyan
- Hands-on session (45 min):
 - print-outs at each desk
 - showing live with beamer and notebook how to query the database
 - Topcat for visualisation
- Questions (informal, afterwards)

Tool

- CosmoSim database (www.cosmosim.org):
 - different data from simulations of the universe:
 - dark matter halo catalogs
 - snapshots with raw data (particles)
 - density fields
 - access via web interface or UWS interface
 - directly enter SQL queries
 - connection to Topcat via SAMP (or download)

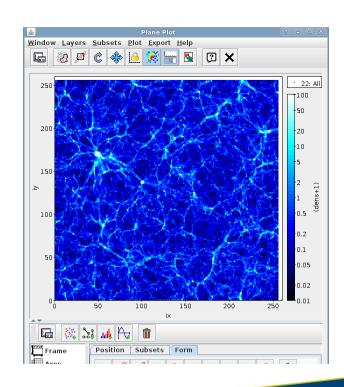
User account

- usually users need to register
- prepared 26 workshop accounts (one for each computer)
- used a script (uws) to run all the queries from the tutorial for each account
- prepared result files (votables) on the web
- => in case of server failure, people could at least follow steps with Topcat



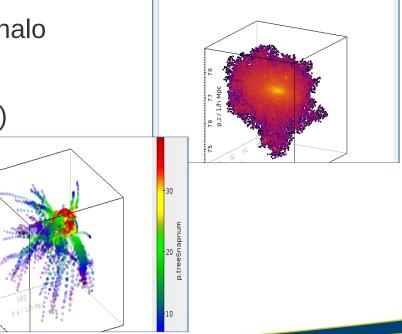
Hands-on tutorial – Tasks I

- available at edu-repository:
 - http://svn.ari.uni-heidelberg.de/svn/edu/trunk/gavo_simulations_teachers/
- 1) Denstiy field:
 - run a query to get a slice of the density field
 - send results to Topcat (SAMP)
 - was not working with some browsers
 => store results and load manually
 - view the density in Topcat
 - adjust aux shading, log. scale, color table
 - load more densities from different timesteps
 - load multiple datasets in Topcat
 - adjust range
 - to follow evolution of the density field, i.e. (merging of matter to big clumps)



Hands-on tutorial – Tasks II

- 2) Dark matter halos
 - query for halos for the same slice, overlap with density field
 - query for 3D distribution of halos
 - Cube Plot in Topcat, shading-type: density
 - query for particle distribution of a halo
 - mass growth of a halo
 - progenitors of a halo (merger tree)
 - use Aux-axis for coloring



Window Layers Subsets Plot Export Help

Lessons learnt I

Always print the title page


- do NOT print only pages 2-7 to save paper
- title page contains a short intro
- people were not listening, just following the hand-out and missed the context what it all was about

Have two people per computer

- one reading instructions, the other typing
- computer pool had only one seat per computer, not enough space

Pre-install Topcat on each machine, already open pdf and web browser with web interface

- due to other technical difficulties (network, some computers not awakening at all) there
 was not enough time to do this on all
- people got confused: What is the pdf for? What is Topcat? Where again do I need to enter what?



Lessons learnt II

- Restrict to 10 or 20 people
 - 40 people with 2 "experts" does not work in this limited time
 - too noisy, people in the back could not hear what I said
- Separate parts with "show+listen" and "work+help"
 - tried to do it all in parallel → not a good idea, people work with different speed, get stuck at different points, too noisy, only a few people paying attention
 - better: show first steps, let them do something on their own, walk through results afterwards
- Concentrate on a few tasks and give more explanations
 - time too short to fit everything in
 - most knew nothing of cosmology or dark matter
 - · more explanations would have been needed
 - need more to the point introduction

Result

- Some (most?) teachers did know nothing about the topic beforehand and did not take much away from this
 - (cosmology talks were only scheduled two days later)
- Some were very interested, followed tutorial on their own, asking for how to use this, how to get accounts for own school
- But: I heard nothing back from them, no further queries with the workshop accounts, no one asking for more accounts

• Conclusion:

- It's worth trying, but
 - this topic needs more thorough introduction (some full talks beforehand, maybe also database intro, why publish data, what is VO)
 - concentrate on fewer tasks
 - don't expect too much from teachers (previous knowledge on the topic, computer experience, listening skills)